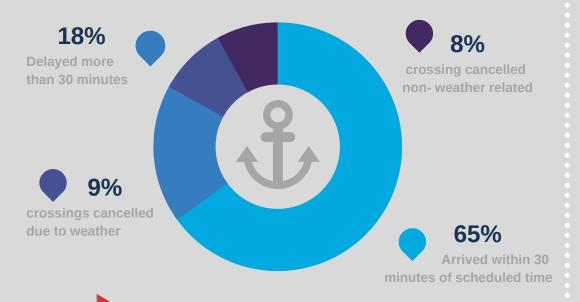


Punctuality of sailings within scheduled time



Over 65% of sailings arrived within 30 minutes of scheduled time

Percentage based on arrival times



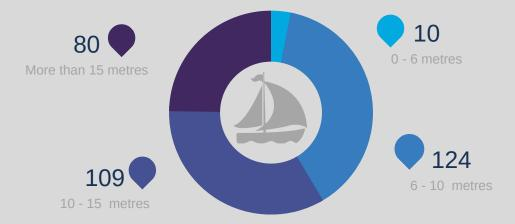
Review of Q4

The metrics in all of the reporting periods since early 2021 have reflected the significant challenges of the ramp up of operations as a result of the strong but often peaky demand for travel, particularly from an airport perspective.

This reporting period saw an improvement in the airport metrics which reflects the stabilisation of both demand and the associated airport operations.

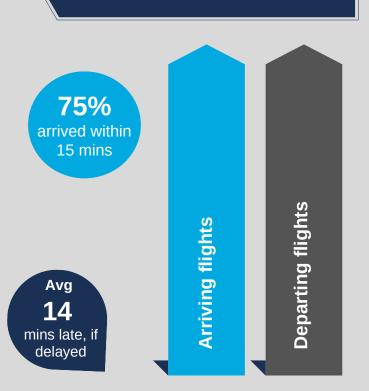


Waiting lists for St Helier and Elizabeth Marinas



Number of boats on the waiting list, based on length

46% of flights arrived early



74% departed within 15 mins

3,549 flights in Q4

Flight punctuality to and from Jersey Airport

Proportion of flights within scheduled time

Excluding flights affected by weather

Jersey Airport baggage from plane to carousel



Delivered within 20 minutes 82%



Delivered within 45 minutes

99%